## Series 9159





The 9159 series of Board-to-Board interconnect system allows two PCB's to be mated end-to-end creating strips of LED lighting. Designed specifically for the unique Solid State Lighting (SSL) market requiring coplanar (horizontal-to-horizontal) PCB mating with a 5 Amp current rating in the smallest package available. These single sided SMT connectors are perfect for both FR4 and metal boards where you need to butt the boards up together to minimize separation. Availably of both white and black insulation colors make them perfect for lighting as well as industrial applications. With sizes from 2p-6p, these high reliability connectors boast gold plated beryllium copper receptacle contacts for harsh environments.

Additional components in the 9159 product family include:

- SSL Cabled Plug; Supports wire-to-board applications (11-9159)
- SSL Horizontal Socket; Standard 2-Piece solution (20-9159)
- SSL Top Load Socket; ZIF style for field reparability (22-9159)
- SSL Shorting Socket; Two position (58-9159)
- SSL Retaining Clip; Latches BTB connectors together (80-9159)

## **APPLICATIONS**

- Coplanar PCB mating in SSL products
- LED linear lighting strips
- Application Notes; refer to 201-01-123

## **FEATURES AND BENEFITS**

- Single sided SMT; supports FR4 and metal PCB's
- 5 Amp current rating; exceeds general market needs
- 5.5mm mated width; minimizes PCB space to decrease LED pitch
- Gold plated BeCu spring contacts; reliability for harsh environments
- Optional retaining clip; provides positive connector mating during vibration
- Available in white; supports SSL market preferences

## **ELECTRICAL**

• Current Rating: 5 Amps / Contact

Voltage Rating: 125 VAC

## **ENVIRONMENTAL**

• Operating Temperature: -40°C to +125°C

## **MECHANICAL**

Insulator Material: Nylon: VL94VO

• Contact Material: BeCu / Phos Bronze

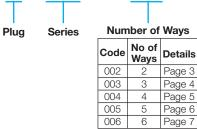
• Plating: Gold / Tin over Nickel

• Durability: 10 Cycles

## **HOW TO ORDER**

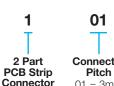
9159

10



**Optional Retaining Clip** Page 8

XXX







Code Color Application Black Industrial Lighting White



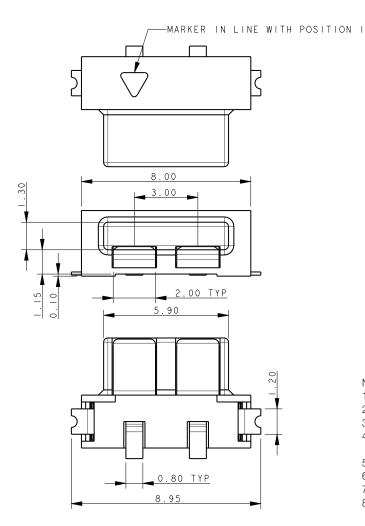
Code		Bracket
16	Gold in Contact Area	Tin all over
	Tin on Solder Tail	

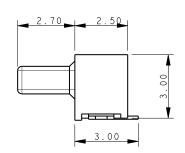


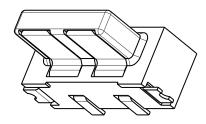
## Series 9159



# PLUG 2 WAY 2 PART PCB STRIP CONNECTOR

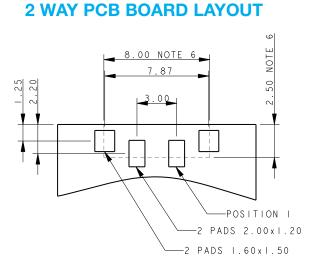


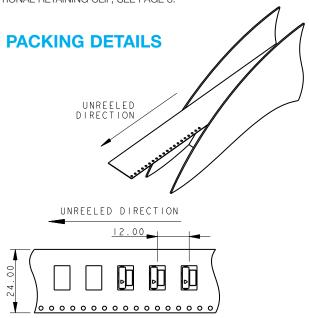




## NOTES:

- 1. FOR MORE INFORMATION REFER TO PRODUCT SPEC 201-01-119.
- 2. DIMENSIONS ARE REFERENCE DIMENSIONS UNLESS TOLERANCES.
- 3. INSULATOR MATERIAL: NYLON 46.
- 4. CONTACT MATERIAL: COPPER ALLOY, SELECTIVE GOLD OVER NICKEL TIN PLATED ON TAILS.
- 5. BRACKETS: COPPER ALLOY, TIN PLATED.
- 6. OUTLINE OF CONNECTOR.
- 7. PACKING TAPE AND REEL, QUANTITY 1400 PER REEL.
- 8. OPTIONAL RETAINING CLIP, SEE PAGE 8.



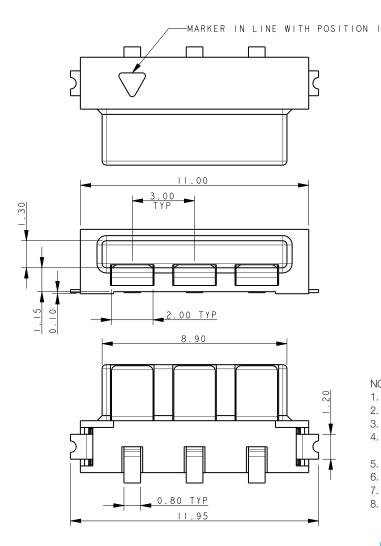


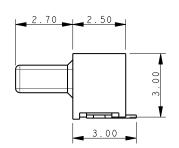


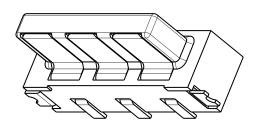
## Series 9159



# PLUG 3 WAY 2 PART PCB STRIP CONNECTOR





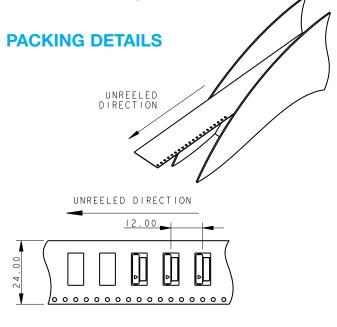


## NOTES

- 1. FOR MORE INFORMATION REFER TO PRODUCT SPEC 201-01-119.
- 2. DIMENSIONS ARE REFERENCE DIMENSIONS UNLESS TOLERANCES.
- 3. INSULATOR MATERIAL: NYLON 46.
- 4. CONTACT MATERIAL: COPPER ALLOY, SELECTIVE GOLD OVER NICKEL TIN PLATED ON TAILS.
- 5. BRACKETS: COPPER ALLOY, TIN PLATED.
- 6. OUTLINE OF CONNECTOR.
- 7. PACKING TAPE AND REEL, QUANTITY 1400 PER REEL.
- 8. OPTIONAL RETAINING CLIP, SEE PAGE 8.

# 11.00 NOTE 6 10.87 2 SPACES 3.00 = 6.00 POSITION I 3 PADS 2.00x1.20 2 PADS 1.60x1.50

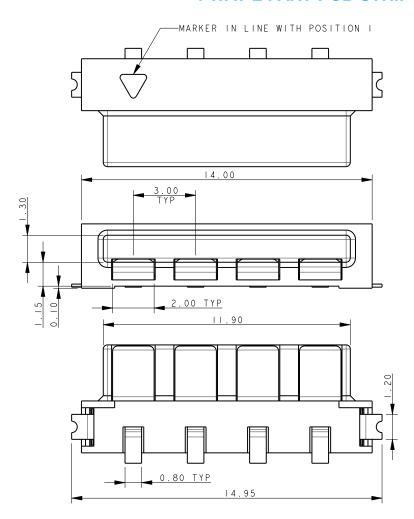
**3 WAY PCB BOARD LAYOUT** 

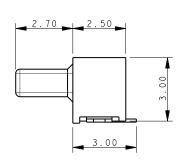


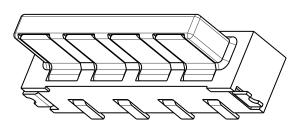
## Series 9159



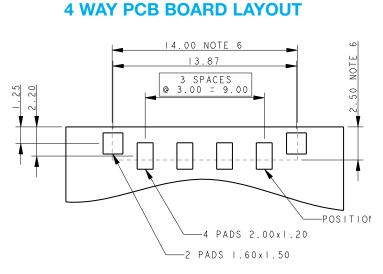
## **PLUG 4 WAY 2 PART PCB STRIP CONNECTOR**

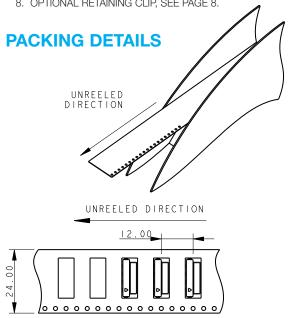






- 1. FOR MORE INFORMATION REFER TO PRODUCT SPEC 201-01-119.
- 2. DIMENSIONS ARE REFERENCE DIMENSIONS UNLESS TOLERANCES.
- 3. INSULATOR MATERIAL: NYLON 46.
- 4. CONTACT MATERIAL: COPPER ALLOY, SELECTIVE GOLD OVER NICKEL TIN PLATED ON TAILS.
- 5. BRACKETS: COPPER ALLOY, TIN PLATED.
- 6. OUTLINE OF CONNECTOR.
- 7. PACKING TAPE AND REEL, QUANTITY 1400 PER REEL.
- 8. OPTIONAL RETAINING CLIP, SEE PAGE 8.



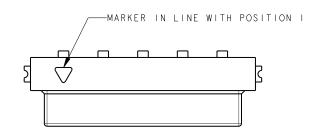


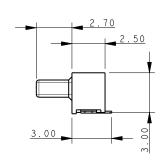


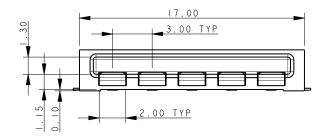
## Series 9159

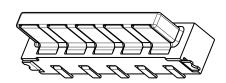


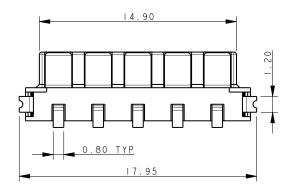
# PLUG 5 WAY 2 PART PCB STRIP CONNECTOR







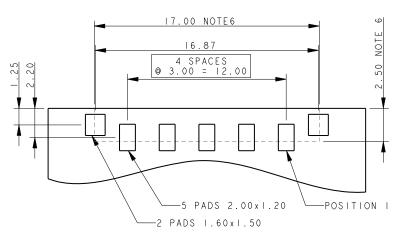


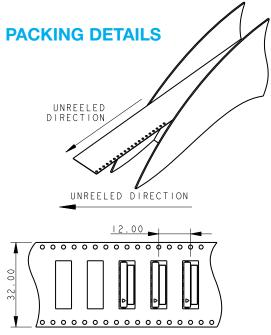


### NOTES

- 1. FOR MORE INFORMATION REFER TO PRODUCT SPEC 201-01-119.
- 2. DIMENSIONS ARE REFERENCE DIMENSIONS UNLESS TOLERANCES.
- 3. INSULATOR MATERIAL: NYLON 46.
- 4. CONTACT MATERIAL: COPPER ALLOY, SELECTIVE GOLD OVER NICKEL TIN PLATED ON TAILS.
- 5. BRACKETS: COPPER ALLOY, TIN PLATED.
- 6. OUTLINE OF CONNECTOR.
- 7. PACKING TAPE AND REEL, QUANTITY 1400 PER REEL.
- 8. OPTIONAL RETAINING CLIP, SEE PAGE 8.

## **5 WAY PCB BOARD LAYOUT**



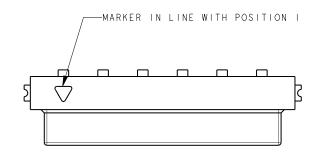


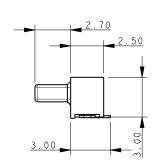


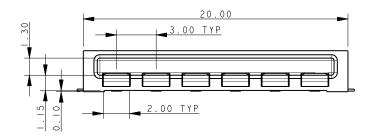
## Series 9159

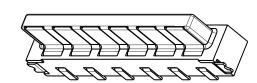


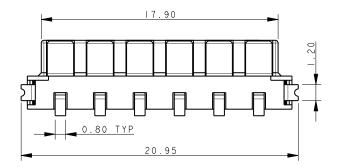
# PLUG 6 WAY 2 PART PCB STRIP CONNECTOR







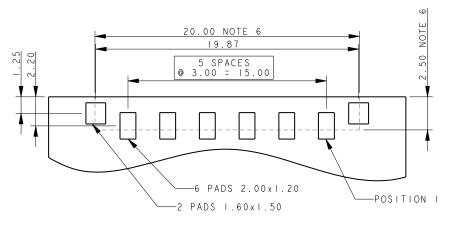


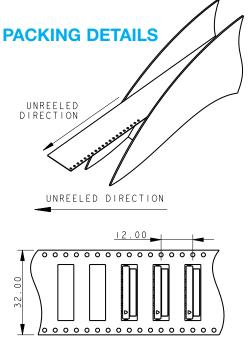


## NOTES:

- 1. FOR MORE INFORMATION REFER TO PRODUCT SPEC 201-01-119.
- 2. DIMENSIONS ARE REFERENCE DIMENSIONS UNLESS TOLERANCES.
- 3. INSULATOR MATERIAL: NYLON 46.
- 4. CONTACT MATERIAL: COPPER ALLOY, SELECTIVE GOLD OVER NICKEL TIN PLATED ON TAILS.
- 5. BRACKETS: COPPER ALLOY, TIN PLATED.
- 6. OUTLINE OF CONNECTOR.
- 7. PACKING TAPE AND REEL, QUANTITY 1400 PER REEL.
- 8. OPTIONAL RETAINING CLIP, SEE PAGE 8.

## **6 WAY PCB BOARD LAYOUT**



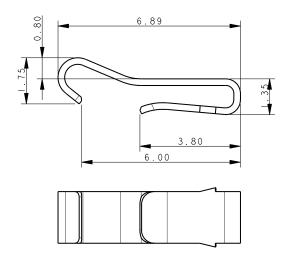


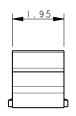


## Series 9159



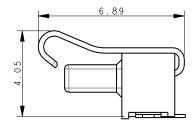
## 80-9159-4200-00-000 ACCESSORY RETAINING CLIP

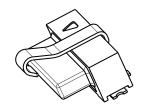




## PLUG ASSEMBLY - FOR REFERENCE ONLY

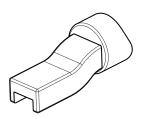
CLIP INSERTED INTO 10-9159-00X-101-X06





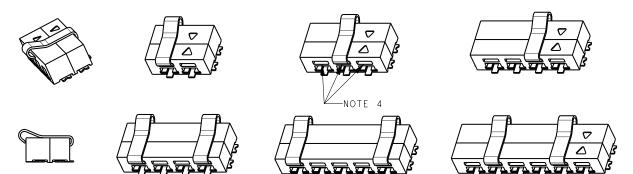
## HAND INSERTION TOOL

06-9159-7025-01-000



## MATED ASSEMBLY - FOR REFERENCE ONLY

10-9159-00X-101-X06 MATED WITH 20-9159-00X-X06



## NOTES:

- 1. CLIP TO RETAIN MATED PAIR PLUG AND SOCKET. NOT SUPPLIED WITH CONNECTOR.
- 2. MATERIAL: STAINLESS STEEL.
- 3. PACKING IN BAGS, 1400 PER BAG.
- 4. TAIL INSERTED INTO SLOT OF 9159 2 PART PLUG (10-9159-00X-101-006). LEADING EDGE CLIPS OVER SOCKET.
- 5. ALL DIMENSIONS SHOWN ARE REFERENCE DIMENSIONS.
- 6. RECOMMENDED 1 CLIP IN 2, 3 AND 4 WAY. 2 CLIPS IN 5 AND 6 WAY. POSITIONS AT CUSTOMER DISCRETION.

